





FUJIFILM Business Innovation Asia Pacific Pte. Ltd.

New Times, New Apeos

The new "Apeos" offers advanced features with high security level and easy operability to help business diversify with times. "Apeos" devices are able to connect smoothly with a variety of solutions and services to realise an all new agile remote workstyle of working anytime, anywhere.



Flagship model of A4 colour MFP that responds to work group operations with its high productivity

Apeos C5240 A4				
Copy/Print	Scan	Fax ^{*3}	Printing Resolution	Control Panel
Colour/Monochrome 52 ppm ^{*1}	Colour83 ppm*2Monochrome104 ppm*2	Super G3 FAX	1,200 × 2,400 dpi ^{*4}	7" Tilted Colour Touchscreen

*1: On A4/B5 size paper. Print speed may drop due to image quality adjustment.
 *2: When using the Duplex Automatic Document Feeder. (1 pass, 2 sided scanning. Our Standard Paper (A4), 200 dpi, to Folder.) Scanning speed varies by the document.
 *3: Optional. *4: Print Function.

Speedily Usable

Speedily usable

High-speed printing of 52 ppm*1.

- Fast Boot Mode prepares the operation panel in 6 seconds^{*2}
- The control panel becomes operatable from Low Power Mode in only 1 second*³
- High-speed printing of 52 ppm*1 colour and monochrome
- FCOT: Prints out in about 5.2 sec. on B/W, 7.0 sec. on colour
- Useful for administrative / counter services when high-volume colour printing is performed
- *1: For A4/B5 size paper. Speed may drop due to image quality adjustment.
- *2: Depending on the status of the main unit and configuration of options, it may not operate or take more than 6 seconds.
 *3: Please specify the time to Sleep Mode longer than the time to Low Power Mode.

Expandability that responds to bulk printing.

- Paper feeding of 700 sheets* as standard
- Four tray modules can be added to support various media/ sizes printing • Four tray modules can be added for printing various sizes of business forms
- Robust flexible options to suit your printing needs
- * For 80 gsm paper.



Quick scanning of high-volume originals

Single-pass colour duplex scanning of 83 ppm*.

- Equipped with Duplex Automatic Document Feeder (DADF)
- You can scan both sides of the original at once. Since the original is not inverted, it protects the original document
- You can load originals up to 100 sheets
- * When the DADF is used. (1 pass, 2 sided scanning. Our Standard Paper (A4), 200 dpi, to Folder.) Scanning speed varies by the document.

User-friendly 7-inch colour touch panel

- Customisable screen icon layout
- Makes your routine workflow simple and smooth
- Provides the same operability as A3 multifunction devices



High-definition/high-quality printing that make documents more appealing

- Equipped with LED printhead, achieving high image quality at 1,200 x 2,400 dpi
- Uses Super EA-Eco toner that features the industry's smallest particle
- size achieving both power saving and high glossy printout Image Registration Control Technology (IReCT) produces high definition
- colour printing



Efficiently combining A4 and A3 devices

The Apeos C5240 multifunction devices have the same UI and features as A3 devices. This leads to the optimum use of both A3 and A4 devices in one office and makes it easier to build the environment for Server-less On-Demand Print, minimising the trouble that comes with device management.



Reducing wasted time during customer service

Being compact, the Apeos C5240 series fits into a counter service area. You can copy or scan documents without leaving the counter and making your customer wait.



Strengthening the integration of the headquarters and branch stores

It is possible to automate a series of jobs to scan and send documents to the headquarters by registering settings so that you can send documents with one touch of an icon. This enables you to send reports easily even if you don't have a computer at hand.

Quick and simple operability

Simple layout with easy navigation

Black and gray tone UI gives better contrast for easy recognition.

- Icons are evenly spread for easy recognition
- Consistent operation steps of each function for easy recall
- Home screen personalisation for ease of access to commonly used functions
- Pin regular settings for registering frequent or repeated jobs
- Clear visible light notifications for completed or error jobs
- Subtle sound notification for alert and attention

Smartphone becomes a "portable operation panel"

Seamless connectivity with mobile devices for Copy, Fax, Print, Scan \ast_1 jobs using the Print Utility \ast_2 application.

- Mobile device can be used as an alternative UI for operations control to minimise common touch points
- Frequent settings can be saved as "Favourites"
- Directly send fax or email with the addresses stored in the smartphone
- Minimise printer touch points for hygiene reasons
- Quickly establish direct Wi-Fi connection by scanning the QR code on the user panel
- Note: Connect to machine via wireless environment or Wi-Fi direct connection.

*1: Scan to Mobile, E-mail, Scan to Folder.

*2: It can be downloaded free of charge from Google Play™ or App Store.

Flexibility in office layout

Supports wireless LAN environment^{*1}.

- Supports free addressing in the office with Wi-Fi support
- Up to five Wi-Fi Direct multifunction devices can be connected at the
- same time
 Supports direct mobile printing^{*2}
- Print Utility, AirPrint, and Mopria[®] Print Service are supported
- *1: Optional.
- *2: When connecting to Wi-Fi Direct.

Print out from any multifunction device within the office

With Server-less On-Demand Print*, you have the flexibility to print and collect the print outs from any of the connected multifunction devices.

- Improves productivity by printing from another available multifunction device when the current device is in use
- Up to 100 units can be linked
- Specific job settings can be revised at the device level to save time (1 sided to 2 sided, adding staple, all monochrome)
- * Optional.

Simple device management with Server-less Authentication

Server-less Authentication* enables user information to be synchronised among multifunction devices in the same group and allows administrators to reduce their workloads.

- Simply tap your card to link the user ID with the multifunction device
- The ID information is automatically shared with the other multifunction devices in the same network
- Authentication can be performed with any devices in the office
- * Optional





Various features saving time and effort in scanning operation

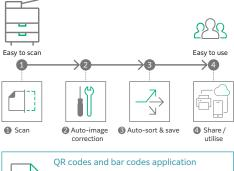
Scanned data can be transferred through a variety of methods including Email, URL, and send to PC (SMB/FTP/SFTP).

- Data can be sent by using multiple features simultaneously
- Improve your digitalisation process with features including automatic orientation of scanned page to upright position, correcting the skewed page, or removing blank pages
- In addition to TIFF and JPEG, the scanned data can be converted to various formats such as PDF with searchable OCR enabled*, DocuWorks, and Excel/Word with editing enabled*
- With ScanAuto, you can easily send the scanned data to your e-mail address by simply pressing a button scanned data to your e-mail address by simply pressing a button
- * Optional.

Digitisation of paper documents for effortless document management

With Scan Delivery*, you can automatically process and store scanned images by simply pressing the preset button for each workflow or document type.

- Automate to set file format, file name, OCR*, etc.
- Automatically stores scanned and processed documents in the appropriate destination
- Specify particular words or characters in a document as the folder or file name
- Ø and other frequently mis-recognised characters can be read correctly
 * Optional.
- -----



Where QR code or bar code is available on the headsheet or content body of the original document for scanning, Scan Delivery will recognise and process the information accordingly.

Streamline operations for remote work style

Do not miss any faxes when you are working remotely

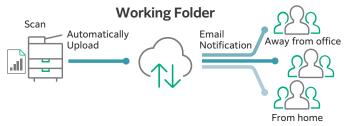
Paperless fax function automatically stores received faxes into folders which can be transferred to a PC or sent as emails.

- Received faxes can be forwarded to your mobile device by email
- Received faxes can be transferred to Working Folder^{*1}
- It can be sorted by fax number, date received, and person in charge $^{\star 2}$
- $\bullet\,$ Incoming fax processing can be switched by time, day of the week and period^{*2}
- For example, you can switch from paper-based output to an electronic transfer in a single operation.^{*2}
- $^{\star}1:$ Cloud services provided by FUJIFILM Business Innovation. A separate contract is required.
- *2: Optional.

Share information anytime, anywhere

With Working Folder* and internet access, documents can be viewed regardless of time and location.

- Can be linked smoothly with multifunction devices, DocuWorks, and mobile devices
- Documents in Working Folder can be printed from the control panel
 Scanned documents will be assigned a file name and stored in Working
- Folder. An email notification will be sent to relevant users



* Cloud services provided by FUJIFILM Business Innovation. A separate contract is required.

Supporting Universal Print by Microsoft

By registering multifunction devices to Universal Print by Microsoft in advance, users* authenticated with Azure AD can print from anywhere through cloud.

* Organizations with or Microsoft Windows Enterprise or Microsoft 365 subscriptions.

Easy and secure output even when you are working remotely

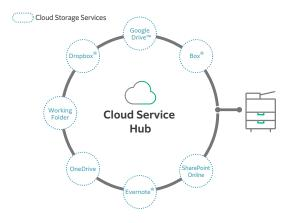
With Cloud On-Demand Print*, you can register documents from a PC or mobile device to the cloud server and print them from the designated multifunction device.

- Can be operated securely using a User ID and password
- Fear of loss or stolen data is minimised
- No dedicated driver is required
- \star Cloud services provided by FUJIFILM Business Innovation. A separate contract is required.

Centralised cloud integration

Cloud Service Hub* allows single sign-on to multiple cloud storage services.

- Specific storage location can be assigned for scanned documents directly from the multifunction device
- Searching documents from multiple cloud services is supported
- Full-text search on scanned documents can be performed with OCR



* Cloud services provided by FUJIFILM Business Innovation. A separate contract is required.

Towards a sustainable society

FUJIFILM Group strive for developing a sustainable society by means of environment friendly products with less power consumption and CO_2 emissions.

- Reducing energy consumption
 - -Less energy & noise with high resolution printing on LED printhead -Low temperature fusing & high quality print with Super EA-Eco toner
 - -Smart Energy Save distributes power only to the features requested by users
- Smaller carbon footprint
- -Deploy recycling system that collects and recycles used devices and consumables
- Inclusive society
 Switch swiftly between multiple languages* on the UI panel for a diverse workforce in your office
- * Japanese, English, Chinese (Simplified/Traditional), Korean, Thai, Vietnamese, and Indonesian.

Safeguard important information

Information is an important asset which should be protected at all cost

Protect from unauthorised user

Multiple options of setting user authorisation allow administrator to select a right combination as per given environment.

- Local Authentication
- Authentication by Remote Server*
- IC Card Authentication*
- User-specific feature access
- Private Charge Print
- * Optional.

Protect from unauthorised access

Protects device settings at multiple levels by clearly demarking change restrictions for different target audience - End users, IT administrators and Service Engineers.

- Service representative operation restriction
- Account lock to prevent unauthorised access
- Information for changing the default password
- Warnings displayed when using global IP address

Prevents unauthorised program from installing without notice. Robust IT audits are supported with device data logs for easy tracking.

- Software signature verification
- Remote update restrictions
- IP address filtering
- Tampering detection at startup and automatic restoration when tampering is detected
- Prevention of tampering during operation
- Audit log
- Audit log system transfer

Protects Data

Protects against any malicious intent of hacking, tampering with device / system settings.

- Encryption of stored data
- Uses TPM* 2.0 chip for encryption key management
- Deletes settings and document information all at once
- * Trusted Platform Module

Protects the information by means of strong encryption while transferring it between devices, servers etc.

- Encryption of communication paths by SSL/TLS or IPsec
- Encryption when transferring via SMBv3 and SFTP
- Scan file encryption/signature
- Email encryption and signature by S/MIME
- TLS version limit
- Elliptic curve cryptography
- WPA3

Reliable support system

Easy solutions to resolve problems

From supplies replacement to unexpected device failures, most problems can be resolved without waiting for the service representatives or sales representatives.

- 1. Resolve problem using the "Help" function on the device
- Self Help information is available on the control panel
- Self Help information can be accessed via the mobile device by scanning the QR code displayed on the control panel



2. "Remote Assistance" with the help of operators

- Connects directly to the Support Centre
- An operator will remotely access the multifunction device to resolve the problem by guiding through the steps on the shared control panel

Prevents operation errors

Prevents information leakage due to inadvertent mistakes by administrators and users.

- Scan documents to be delivered to fixed destination
- Re-enter fax recipient
- Annotations
- Hidden text printing*
- * Optional.



Keeping a close eye on your multifunction device on a daily basis

Monitoring the multifunction device status to minimise operation down time.

- Check billing meter
- Automatically delivers consumables when cartridges level is low
 Detect machine errors for early invention to rectify the problem
- Note: You need to apply for using the EP service. (free of charge).

Making a backup of multifunction device's settings

Device Setup Editor is a free tool which helps you both, in editing device setting and creating a much-needed information backup for business continuity reasons.

- A back up the device / printer settings can be created onto the PC
- Administrator can optimize device usage by viewing/editing these settings, best suited for their environment.
- When installing a new device, these settings can be migrated (or cloned) from the existing device to the new device



Basic Specifications / Copy Function

Item		Description	
Туре		Desktop / Console	
Memory Capacity		4 GB (Max: 4 GB)	
Storage Dev	ice Capacity*1	128 GB SSD	
Colour Capa	bility	Full Colour	
Scan Resolut	tion	600 x 600 dpi	
Printing Reso	olution	1,200 x 2,400 dpi	
Warm-up Ti	me ^{*2}	32 seconds or less (23 degrees Celsius room temperature)	
Recovery Tir (Recovery Time	ne from Sleep Mode)	20 seconds or less (23 degrees Celsius room temperature)	
Original Size		Maximum of A4, Letter, Legal for both Sheet and Book	
	Max	A4, Letter, Legal	
Paper Size	Min	A6*3 [64 x 127 mm when using Bypass Tray]	
Faper Size	Image loss width	Lead edge 4.0 mm, Trail edge 4.0 mm, Right/Left edge 4.0 mm	
Paper	Paper Tray	60 to 220 gsm	
Weight*4	Bypass Tray	60 to 220 gsm	
First Copy Output Time Continuous Copy Speed*5		B/W: 5.2 sec. (A4 / Monochrome priority mode) Colour: 7.0 sec. (A4 / Colour priority mode)	
		B/W: 52 ppm, Colour: 52 ppm	
	Standard	Standard Tray: 550 sheets, Bypass Tray: 150 sheets	
Paper Tray	Optional	550-Sheet Feeder: 550 sheets High Capacity Feeder: 2,000 sheets	
Capacity*6	Max	3,250 sheets [Standard + 550-Sheet Feeder + High Capacity Feeder]	
Output Tray	Capacity*6	400 sheets	
Power Supply		AC220-240 V +/- 10 %, 8 A, 50/60 Hz common	
Maximum Power		1,240 W (AC220 V +/- 10 %), 1,390 W (AC240 V +/- 10 %)	
		Low Power Mode: 18 W (AC230 V), Ready Mode: 83 W (AC230 V)	
Dimensions*7		W 470 x D 503 x H 644 mm	
Weight*8		37.6 kg	
*1. The Store	no Dovico Capa	city is not totally available for sustamors	

*1: The Storage Device Capacity is not totally available for customers.
*2: It may change depending on usage conditions.
*3: When using A6 size paper with the Standard Tray, the optional A5 LEF / A6 Tray Guide is required.

reauired.

*4: It is recommended to use our recommended paper. Correct print output may not be possible depending on the requirement. *5: The speed may be reduced due to the image quality adjustment.

*6: 80 gsm paper.
*7: 550-Sheet Feeder (height): 123 mm (The height increment when the option is installed).
*8: Including Toner Cartridge. 550-Sheet Feeder: 6.6 kg.

Print Function

Item		Description	
Туре		Built-in type	
	Max	A4, Letter, Legal [215.9 x 520 mm when using Bypass Tray]	
Paper Size	Min	A6 ^{*1} [64 x 127 mm when using Bypass Tray]	
Faper Size	Image loss width	Lead edge 4.0 mm, Trail edge 4.0 mm, Right/Left edge 4.0 mm	
Continuous	Print Speed*2	Same as the Basic Specifications / Copy Function	
Printing Resolution	Standard	[PCL Driver] Standard: 1,200 x 2,400 dpi, High Quality: 1,200 x 2,400 dpi, High Resolution: 1,200 x 1,200 dpi	
	Optional	[Adobe® PostScript® 3™ Driver] High Speed (Standard): 600 x 600 dpi, High Quality: 1,200 x 2,400 dpi, High Resolution: 1,200 x 1,200 dpi	
Page	Standard	PCL5/PCL6	
Description Language	Optional	Adobe® PostScript® 3™	
	Standard	[PCL Driver] Windows 11 (64bit), Windows 10 (32 bit / 64 bit), Windows 8.1 (32 bit / 64 bit), Windows Server 2019 (64 bit), Windows Server 2016 (64 bit), Windows Server 2012 R2 (64 bit), Windows Server 2012 (64 bit)	
Supported Operating System ⁺³		[Mac OS X Driver] macOS 12 / 11 / 10.15 / 10.14 / 10.13	
	Optional	[Adobe® PostScript® 3 [™] Driver] Windows 11 (64bit), Windows 10 (32 bit / 64 bit), Windows 8.1 (32 bit / 64 bit), Windows Server 2019 (64 bit), Windows Server 2016 (64 bit), Windows Server 2012 R2 (64 bit), Windows Server 2012 (64 bit) macOS 12 / 11 / 10.15 / 10.14 / 10.13	
	Standard	Ethernet 1000BASE-T / 100BASE-TX / 10BASE-T, USB3.0	
Interface	Optional	Wireless LAN (IEEE 802.11a / b / g / n / ac)	

*1: When using A6 size paper with the Standard Tray, the optional A5 LEF / A6 Tray Guide is

required. *2: The speed may be reduced due to the image quality adjustment. The printing speed may be reduced depending on the document. *3: Please refer to our official website for the latest supported OS.

Scan Function

Item		Description	
Туре		Colour Scanner	
Scan Resolution		600 x 600 dpi, 400 x 400 dpi, 300 x 300 dpi, 200 x 200 dpi	
Scan Speed		Same as the Scan Speed for the Duplex Automatic Document Feeder	
Inter for a s	Standard	Ethernet 1000BASE-T / 100BASE-TX / 10BASE-T	
Interface	Optional	Wireless LAN (IEEE 802.11a / b / g / n / ac)	

Fax Function (Optional)

Item	Description
Original Size	Max: A4, Legal
Recording Paper Size	Max: A4, Legal; Min: A5
Transmission Time	2 seconds and more but fewer than 3 seconds*1
Transmission Mode	ITU-T G3
Applicable Lines	Telephone subscriber line, PBX, Fax Communication (PSTN), Maximum 1 port*2 (G3-1 port)

*1: When A4 size document with approximately 700 characters is transmitted in standard image -quality (8 x 3.85 lines/mm) and in high-speed mode (28.8 kbps or faster, JBIG). Only indicates the time for transmitting the image information and does not include the communication control time. The total communication time will vary depending on the contents of the standard base of the s

the document, the type of machine receiving the fax, and line condition. *2: No. of FAX lines is up to 1 port. Port refers to number of channels for FAX.

Duplex Automatic Document Feeder

Item		Description	
		Max: A4, Letter, Legal; Min: A5 ^{*1} 60 to 128 gsm	
Capacity*2		100 sheets	
Coop	Copy (A4, Simplex)	B/W: 52 ppm, Colour: 52 ppm	
Scan Speed* ³	Scan	B/W: 52 ppm, Colour: 52 ppm (1 pass, 2 sided scanning; B/W: 104 ppm, Colour: 83 ppm) [Standard Document (A4), 200 dpi, to Folder]	

*1: The minimum custom size is 139.7 x 139.7 mm.
*2: 80 gsm paper.
*3: The scanning speed varies depending on the documents.

High Capacity Feeder (Optional)

Item	Description
Paper Size	A4 LEF, Letter LEF
Paper Weight	60 to 176 gsm
Feeding Capacity / Number of Tray*	2,000 sheets x 1-tray
Dimensions / Weight	W 725 x D 773 x H 459 mm, 24.0 kg
*. 90 gam paper	

*: 80 gsm paper.

Notes: 1) If the storage media of the base unit fail, loss of received data, accumulated data, registered setting data, etc. may occur. In no event shall "the company" be liable for any damages whatsoever arising from loss of data.

Functional spare parts will be available for at least 7 years after the product is no longer manufactured.

Enhanced basic functions

Copy

- Output Color
- Paper Supply
 Reduce/Enlarge
- Slight Reduction
- Auto 2 Sided Output
- Pages per Side
 (2 Pages / 4 Pages / 8 Pages)
- Copy Output (uncollated/collated)
 Single Color / Dual Color Copy
 Copy (ID Card)
 Mixed Size Originals
 Original Size

- Original Size
 Image Enhancement
 2 Sided Book Copying
- Edge Erase
 Image Shift
- Mirror Image / Negative Image
- Image Rotation
 Booklet Creation
 Multiple-Up x Booklet Creation
- Book Copying
- Covers
- Repeat Image
- Preset Repeat Image
 Annotations
 Watermark(optional)
- Joint Job Sample Job
- Delete Outside / Delete Inside

Print

Secure Print

Sample SetDelayed Print

Multiple-Up

 Poster Covers / Separators

Print from Folder

Booklet Creation

Form Registration

Envelope printing
 Private Charge Print

Adobe[®] PostScript[®] 3[™] (optional)

Multiple-Up x Booklet Creation

Multi-Model Print Driver 2
 Microsoft Universal Print

• PCL

- Fax (Optional)
- G3 × 1 ports
- Internet Fax
 Send Direct Fax
- Address Book (maximum 5.000 entries)
- Broadcast Transmission / Group Transmission Redial / Resend Unsent Documents
- Rotate 90 Degrees
- Preview
- 2 Sided Scanning

- Lighten / Darken
 Original Type
 Mixed Size Originals
- Transmission Header
- Priority Send / Delay Start
 Cover Page
- Charge Print
 Print from USB (optional))
 Server-less On-Demand Print (optional) Remote Folder
 - Transmission Report
 - Activity Report
 Re-enter Recipient

 - Prevents Unsolicited Faxes Prohibit Direct Fax
 - Receive Paperless Fax
 - Simple Image Log Support
 - Paperless Fax Delivery (optional)

Scan

- Scan to Folder
- (TWAIN driver/Web browser) Transfer via SMB/FTP/SFTP
- Email Scan (URL)
- Scan to USB (optional).
- Simultaneous transmission such as Email / Transfer via SMB, etc.
- ScanAuto Preview
- Color Scanning
- 2 Sided Scanning
- Mixed Size Originals
 File Format: TIFF / JPEG / PDF*1 / XDW(DocuWorks)*2
 Microsoft Excel/Word
- format(optional) Single File for Each Page
- Searchable Text (optional)
 Background Suppression
- Shadow Suppression
 Auto Upright Orientation
- Skew Correction
 Skip Blank Pages
- Book Scanning
 Job Flow Sheets
- Scan Delivery (optional)
 *1: High Compression / Specific color / Searchable Text / Security / Signature / Optimise For Quick Web View
- *2: Searchable Text / Security / Signature

Note: More options may need to be added depending on the model

Others

- Local Authentication
- Remote Authentication Azure AD linked authentication (optional)
- IC Card Log In (optional)
 Serverless Authentication (optional)
- Wi-Fi Support (optional)
 Data Encryption
- - Image Log (optional)
 Message screen from an administrator
 - Job History Export

fujifilm.com/fbmy

FUJIFILM

FUJIFILM Business Innovation Asia Pacific Pte. Ltd.

Reg. No. 199202000004 (993478-A) ST No. W10-1808-32000018

Head Office:

Ground Floor, Axis Business Park, Block C, No. 10 Jalan Bersatu 13/4, 46200 Petaling Jaya, Selangor, Malaysia. Tel: 03-7882 2888 Fax: 03-7882 2828 Customer Service Hotline: 1300-88-1163

Branches:

Penang: No. 3-G, 3-1 & 3-2, Persiaran Bayan Indah, Bayan Bay, 11900 Bayan Lepas Penang. Tel: 04-643 5000 Fax: 04-644 4677

Johor Bahru: No.21 & 23, Jalan Setia Tropika 1/28, Taman Setia Tropika, 81200 Kempas, Johor Bahru. Tel: 07-238 7868 Fax:07-238-2678

Melaka: No.17, Jalan KL3/11, Kota Laksamana, 75200 Melaka Tel: 06-281 0466 Fax: 06-281 0408

Kota Kinabalu: Block K, Lot 65, Ground-5th Floor, KK Time Square, 88100 Kota Kinabalu, Sabah. Tel: 088-486 888 Fax: 088-486 668

Kuching: No. 201, Lot 3050, Eastmoore Centre, 2 1/2 Mile Jalan Rock, 93200 Kuching, Sarawak. Tel: 082-240 633, 082-254 633 Fax: 082-418 733

The available model varies depending on the country/region. Please ask the sales representatives for details.

The product specifications, appearance and other details in this brochure are subject to change without notice for improvements.

Change without notice for improvements.
Reproduction Prohibitions: Please note that reproduction of the following is prohibited by law. "Domestic and foreign currencies, government-issued securities, and national bonds and local bond certificates. "Unused postage stamps, post cards, etc. "Certificate stamps stipulated by law. "Reproducting works forming the subject matter of copyright (literary works, musical works, paintings, engravings, maps, cinematographic works, drawings, photographic works, etc.) is not permitted unless the reproduction is for the purpose of personal use, family use or other similar uses within a limited circle.
Trademarks -FUIFILM and FUIJFILM logo are registered trademarks of trademarks of FUIFILM Corporation. "Apoes, DocuWorks, Working Folder, Cloud Service Hub, Cloud On-Demand Print are registered trademarks of rademarks of rademarks of Adobe in the United States and/or other countries. "Apple, Mac, macOS, OS X and All'Print are trademarks and pole lor, registered in US. And other countries and registered trademarks and company names mentioned in this brochure are trademarks or registered trademarks of Mopria Alliance, Inc. in the United States and other countries. "All product names and company names mentioned in this brochure are trademarks of trademarks of trademarks or trademarks or trademarks or bype lon, registered and/or unregistered trademarks of the United States and other countries." All product names and company names mentioned in this brochure are trademarks or registered trademarks of the United States and other countries. "All product names and company names mentioned in this brochure are trademarks or registered trademarks of the preservice marks of Mopria Alliance. Inc. in the United States and other countries." All product names and company names mentioned in this brochure are trademarks or registered trademarks of the respective companies.



A Before using the product, read the Instruction Manual carefully for proper use. Use the product with the power source and voltage specified. Be sure to establish ground connection. Otherwise, electronic shock may result in the case of a failure or the triangle of the state short circuit.

- Resolution