



Apeos C8180 / C7580 / C6580



# New Times, New Apeos

The new "Apeos" offers advanced features with high security level and easy operability to help business diversify with times.

"Apeos" devices are able to connect smoothly with a variety of solutions and services to realise an all new agile remote workstyle of working anytime, anywhere.






# Apeos

C8180 / C7580 / C6580

Copy / Print	Scan	FAX* <sup>3</sup>
Colour/Monochrome 81 ppm*1	Colour/Monochrome <b>270</b> ppm* <sup>2</sup>	Super G3 Fax
Printing Resolution	Paper Weight	Paper Size
2400 × 2400 dpi	<b>52 to 350</b> gsm* <sup>4</sup>	100×148 mm to 330×1300 mm

- Cloud enabled Mobile enabled Supports Long paper
- \*1: For C8180. C7580 is 75 ppm, and C6580 is 65 ppm
- \*2: 1 pass, 2 sided scanning.
- \*3: Optional.
- \*4: When High Capacity Feeder C3-DS option is installed. Up to 300 gsm in standard configuration.



# Superior image quality with high durability

Provides consistent superior image quality output and high durability during mass printing, ensuring work is not interrupted and quality is not compromised. It can be used to create documents for external and internal use that requires high image quality.



## Superior image quality with high durability

- Professional output quality
- Durability to meet high-volume printing



#### **Easy Connectivity**

 Seamless connectivity from anywhere using mobile and cloud services



## A wide variety of document utilisation

- Eye-catching promotional materials
- Print beautifully on various types of paper



#### Safe guarding information

Important information is well protected

#### **Customer who requires**

- A high-speed, high-quality, and durable device
- A device that can print in large quantity at a time, such as for a meeting with large audience or many handouts
- A reliable, working device with core system output such as forms printing
- A smooth finishing from output to post-processing, such as Folding and Booklet Creation



## Superior image quality with high durability

#### High durability and large capacity

Combines high productivity and durability to meet the needs for continuous high-volume printing.

- Low wear photoconductor drum with long life reduces the frequency of drum replacement
- High-capacity paper feed up to 7360 sheets\*1
   High-capacity toner cartridge\*2 and paper tray reduce replacement frequency
- Replace toner and add paper without stopping the print jobs in progress
- Excellent durability and ability to handle core output and high volume printing
- \*1: 80 gsm paper. When the optional Multi Sheet Inserter and High Capacity Feeder C3-DS are installed.
- \*2: High capacity toner cartridges yield approximately 75200 pages (37600 pages  $\times$  2) for K toner, and approximately 39700 pages for each colour of CMY toner. This is a reference value when using an A4 original with a 5 % image density for each colour. The actual number of printable sheets varies depending on the usage, original type, and print density, so these values are only a guide

#### Fast and efficient operation

Fast startup and output. Reduces waiting time.

- Achieves print speed as high as 81 ppm\*1
- Smart WelcomEyes detects approaching user, and automatically recovers from a power-saving state
- High-end model, yet recovers from sleep mode within 30 seconds
- First Copy Output Time of 5.4 seconds\*2
- Predicts print completion time to help efficient work plan management
- \*1: For C8180. C7580 is 75 ppm, and C6580 is 65 ppm.
- \*2: Colour priority mode.

## Reliable support system

#### Easy solutions to resolve problems

From supplies replacement to unexpected device failures, most problems can be resolved without waiting for the service representatives or sales representatives.

- 1. Resolve problem using the "Help" function on the
- Self Help information is available on the control panel
- Self Help information can be accessed via the mobile device by scanning the QR code displayed on the control panel





- 2. "Remote Assistance" with the help of operators
- Connects directly to the Support Centre
- An operator will remotely access the multifunction device to resolve the problem by guiding through the steps on the shared control panel

## **Professional Output quality**

#### "World's first" high resolution LED printhead print output

Latest technology to achieve professional quality image and high-definition printing.

- World's first\* LED printhead with 2400 dpi resolution
- Vibrant colours with Super EA Eco toner and its smallest toner particles for smooth gradation
- Clear reproduction of images with fine lines and small
- Gloss function brings the beautiful glossy finish to the end product (e.g. photos.)
- \* Dry-type electrophotographic method. As of March 2021. According to our

#### Highest productivity level with continuous operations

Excellent durability and ability to handle core output and high volume printing.

- Achieves print speed as high as 81 ppm\*<sup>1</sup>
  Low wear photoconductor drum with long life reduces the frequency of drum replacement
- High capacity paper feed up to 7360 sheets\*2
- Replace toner and add paper without stopping the print jobs in progress, and maximise machine runtime
- \*1: For C8180. C7580 is 75 ppm, and C6580 is 65 ppm.
- \*2: 80 gsm paper. When High Capacity Feeder C3-DS is installed.



Use inbuilt standard SIQA\* to easily & quickly adjust the print quality.

- Simply scan the dedicated charts to automatically calculate the appropriate adjustment values for both Side 1 & 2 Registration, Density Uniformity Adjust-
- ment, and Adjust Image Transfer

   Quick & simple user operation without need of remembering fine calibration values
- In addition to print quality, machine utilisation rate is also improved
- \* Simple Image Quality Adjustment

#### Powerful, Quiet, Space Saving

We have also taken into consideration the daily usability and ease of installation.

- The standard Bypass Tray is neatly housed in the main unit of the multifunction device
- Built-in fax kit\*1 in the multifunction device to save
- To improve noise reduction, the paper transport and fan design have been optimised
- Energy-saving designs have been implemented to achieve excellent power consumption reduction with TEC-value\*2 1.33 kWh\*3
- \*1: Optional.
- \*2: Typical weekly power consumption as defined by the International **ENERGY STAR Program**
- \*3: For C8180. C7580 is 1.25 kWh, C6580 is 1.08 kWh. Based on 230 V.

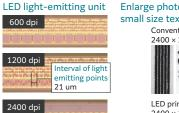


#### **Supporting Technologies** World's first\*, LED printhead to achieve 2400 x 2400 dpi high resolution

LED printheads, which are compact and have high image quality, have evolved to be sharper and higher definition.

#### <Features>

- Thin emitting light to write the image
- The exposure unit does not vibrate because there is no drive mechanism
- High resolution of 2400 dpi and digital magnification correction
- \* Dry-type electrophotographic method. As of March 2021. According to our research.



Interval of light emitting points 10 um

#### Enlarge photo with thin lines / small size text (4 pt)

Conventional technology 2400 × 2400 dpi



2400 × 2400 dp



## Streamline operations for remote work style

## Do not miss any faxes when you are working remotely

Paperless fax function automatically stores received faxes into folders which can be transferred to a PC or sent as emails

- Received faxes can be forwarded to your mobile device by email
- Received faxes can be transferred to Working Folder\*1
- It can be sorted by fax number, date received, and person in charge\*<sup>2</sup>
- Incoming fax processing can be switched by time, day of the week and period\*2
- For example, you can switch from paper-based output to an electronic transfer in a single operation\*<sup>2</sup>.
- \*1 Cloud services provided by FUJIFILM Business Innovation. A separate contract is required.
- \*2 Optional

#### Share information anytime, anywhere

With Working Folder\* and internet access, documents can be viewed regardless of time and location.

- Can be linked smoothly with multifunction devices, DocuWorks, and mobile devices
- Documents in Working Folder can be printed from the control panel
- Scanned documents will be assigned a file name and stored in Working Folder. An email notification will be sent to relevant users



 Cloud services provided by FUJIFILM Business Innovation. A separate contract is required.

### Print out from any multifunction device within the office

With Server-less On-Demand Print\*, you have the flexibility to print outs from any of the connected multifunction devices.

- Improves productivity by printing from another available multifunction device when the current device is in use
- Up to 100 units can be linked
- Specific job settings can be revised at the device level to save time (1 sided to 2 sided, all monochrome)
- \* Optional.

#### Flexibility in office layout

Supports wireless LAN environment\*1.

- Supports free addressing in the office with Wi-Fi support
- Up to five Wi-Fi Direct multifunction devices can be connected at the same time
- Supports direct mobile printing\*2
- Print Utility, AirPrint, Mopria® Print Service are supported
- \*1: Optional.
- $^{\star}2$ : When connecting to Wi-Fi Direct.

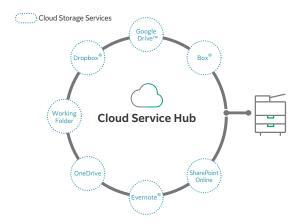
## Easy and secure output even when you are working remotely

With Cloud On-Demand Print\*, you can register documents from a PC or mobile device to the cloud server and print them from the designated multifunction device.

- Can be operated securely using a User ID and password
- Fear of loss or stolen data is minimised
- No dedicated driver is required
- \* Cloud services provided by FUJIFILM Business Innovation. A separate contract is required.

#### Centralised cloud integration

- Specific storage location can be assigned for scanned documents directly from the multifunction device
- Searching documents from multiple cloud services is supported
- Full-text search on scanned documents can be performed with OCR



\* Cloud services provided by FUJIFILM Business Innovation. A separate contract is required.





## A wide variety of document utilisation

#### Promote in-house production of eye-catching promotional materials

Supports a wide range of paper sizes and thicknesses, and can create a variety of deliverables. You can easily create flyers, business cards, and posters to expand your

- $^{\circ}$  Supports a wide range of sizes from postcards to long paper (330  $\times$  1300  $\text{mm}^{*1})$
- Supports a wide range of thicknesses from 52 gsm lightweight paper to 350 gsm\*<sup>2</sup> cardstock paper
   Renewed the core technology for image writing, and
- prints beautifully even on envelopes and embossed paper with uneven surface
- ${}^{\star}1:$  When feeding paper from Bypass Tray of the printer. When printing on one side. 2 sided printing is up to 330 x 762 mm.
- \*2: When High Capacity Feeder C3-DS option is installed. Up to 300 gsm in standard configuration.



#### Print beautifully on various types of paper

Supports the various characteristics of paper, enabling high-precision output.

- By adjusting the force applied to the paper according to the paper thickness, stable paper feed is performed even with cardstock paper, and high registration accuracy is achieved
- Built-in decurler flattens paper curl and stabilises paper
- While viewing the amount of curl on paper, adjustments can be performed in real time\*
- \* Optional

#### **Enhanced Finishing options**

From printing to post-processing, you can do it all at once.

- Supports frequently-used office functions such as Punch, Side Stitch, Saddle Staple, and Single Fold
   Finisher-C4 is easy to place in a space-saving office
- while improving performance such as minimum paper size and the number of sheets for Saddle Staple
- Finisher D6 can perform post-processing for highervolume output, and also insert covers and separators

  • Slim type Interface Module D1\* is also available as a
- Finisher D6 connection module

Note: Optional. See page 9 for details on the output options and postprocessing.

\* When this module is used, Inserter D1 cannot be connected.



## Safeguard important information

Information is an important asset which should be protected at all cost

#### Protect from unauthorised user

Multiple options of setting user authorisation allow administrator to select a right combination as per given environment.

- Local Authentication
- Authentication by Remote Server\*
- IC Card Authentication\*
- User-specific feature access
- Private Charge Print
- \* Optional

Additional layer of unwanted access can be created for specific users. (e.g. guests).

- Secondary Ethernet Kit\*
- \* Optional

#### **Protects Data**

Protects against any malicious intent of hacking, tampering with device / system settings.

- Encryption of stored data
- Uses TPM\* 2.0 chip for encryption key management
- Deletes settings and document information all at once
- \* Trusted Platform Module

Protects the information by means of strong encryption while transferring it between devices, servers etc.

- Encryption of communication paths by SSL/TLS or IPsec
- Encryption when transferring via SMBv3 and SFTP
- Scan file encryption/signature
- Email encryption and signature by S/MIME
- TLS version limit
- Elliptic curve cryptography
- WPA3

#### Protect from unauthorised access

Protects device settings at multiple levels by clearly demarking change restrictions for different target audience - End users, IT administrators and Service Engineers.

- Service representative operation restriction
- Account lock to prevent unauthorised access
- Information for changing the default password
- Warnings displayed when using global IP address

Prevents unauthorised program from installing without notice. Robust IT audits are supported with device data logs for easy tracking.

- Software signature verification
- Remote update restrictions
- IP address filtering
- Tampering detection at startup and automatic restoration when tampering is detected
- Prevention of tampering during operation
- Audit log
- Audit log system transfer

#### Prevents operation errors

Prevents information leakage due to inadvertent mistakes by administrators and users.

- Scan documents to be delivered to fixed destination
- Re-enter fax recipient
- Annotations
- Hidden text printing\*
- Digital code embedding and tracking function\*
- \* Ontional



#### Optional

#### **Feeding Options**

Built-in type Bypass Tray (Standard)\*1 52 to 300 gsm 150 sheets

1300 mm Long Paper

weight for long paper is 52 to 220 gsm.

Note: Supported paper

C3-DS is installed.

**High Capacity** Feeder B1



52 to 220 gsm 2000 sheets x 1-tray

A4 Size

52 to 300 gsm 2000 sheets x 1-tray Cabinet

**High Capacity** 

Feeder B1-S

Air Assist

Multi-feed Detection

High Capacity Feeder C3-DS



52 to 350 gsm 2000 sheets x 2-tray

> Air Assist Multi-feed Detection

Option to be installed with High Capacity Feeder B1-S or C3-DS

Multi Sheet Inserter 52 to 300 gsm 250 sheets

Multi Sheet Inserter for Banner Print 52 to 300 gsm 250 sheets

660 mm Long Paper

#### **Output Options**

#### Finisher-C4/C5 fits into the office space

\*1: Cannot be used when the High Capacity Feeder B1-S or

Finisher-C4/C5



Sort / Stack

Staple (50 sheets / 65 sheets\*1)

Staple-free Staple (10 sheets\*2)

Punch\*1

Finisher-C4/C5 with Booklet Maker + Folder Unit CD3



Sort / Stack

Staple (50 sheets / 65 sheets\*1)

Staple-free Staple (10 sheets\*2)

Saddle Staple (20 sheets) / Single Fold

Z Fold Half Sheet / Tri-Fold\*2

#### Up to 10sheets\* staple-free stapling is available.

Supports multi-position single and double Staple-free Stapling

\* 80gsm or less



**Dual Stapling** 

#### Space-saving Finisher D6 with a slim connection module

+ Interface Module D1

Finisher D6

+ Interface Module D1

+ Folder Unit CD2



Sort / Stack

Staple (100 sheets)

Punch\*1

Long Paper Stacking\*1

Real Time Curl Correction\*4 (Upward / Off / Downward)

Slim Connection Module\*4



Sort / Stack

Staple (100 sheets)

Punch\*1

Saddle Staple (30 sheets) / Single Fold

Z Fold Half Sheet / Tri-Fold\*5

Long Paper Stacking

Real Time Curl Correction\*4 (Upward / Off / Downward)

Slim Connection Module\*4

#### Highly functional and high performance Finisher D6 (maximum configuration)

Finisher D6 with Booklet Maker

- + Interface Decurler Module D1
- + Inserter D1
- + Folder Unit CD2



Sort / Stack

Staple (100 sheets)

Saddle Staple (30 sheets) / Single Fold

Z Fold Half Sheet / Tri-Fold\*5

Long Paper Stacking

Real Time Curl Correction\*6 (3 Levels Upward / Off / 3 Levels Downward)

#### Post-processing example











Stitch



Saddle

Staple





sheet



Note: Simple Catch Tray / Offset Catch Tray / Long Catch Tray are available if post-processing is not required.

\*1: Optional. \*2: Staple-free Stapling is available with Finisher-C5 and Finisher-C5 with Booklet Maker. \*3: Function of Folder Unit CD3. \*4: Function of Interface Module D1. When Interface Module D1 is used, the output options that can be connected are: Finisher D6 / Finisher D6 with Booklet Maker, and Folder Unit CD2 only. Inserter D1 cannot be connected. \*5: Function of Folder Unit CD2. \*6: Function of Interface Decurler Module D1.

#### Apeos C8180 / C7580 / C6580 Specifications

#### Basic Specifications / Copy Function

Item		Description			
		C8180	C7580	C6580	
Туре		Console			
Memory capa	acity	4 GB (Max: 4 GB)			
Storage Devi	ce Capacity*1	128 GB			
Colour Capab	oility	Full colour			
Scan Resoluti	ion	600 x 600 dpi			
Printing Reso	lution	2400 x 2400 dpi (Text-Photo / Photo), 600 x 600 dpi (Text / Map)			
Warm-up Tin	ne	[Embedded Plug-ins / Custom Services] *2 When enabled: 36 seconds or less (23 degrees Celsius room temperature) When disabled: 30 seconds or less (23 degrees Celsius room temperature)			
Recovery Tim Time from Sle		30 seconds or less (23 degrees Celsius room temperature)			
Original Size		Maximum of A3, 11	x 17", 297 x 432 mm for both S	heet and Book	
	Max	13 x 19" (330 x 483 mm), 12.6 x 19.2" (320 x 488 mm), A3			
Paper Size	Min	A6, Postcard (100 x 148 mm)			
	Image loss width* <sup>3</sup>	Lead edge 4.0 mm, T	rail edge 4.0 mm, Right/Left ed	ge 3.0 mm	
Paper	Paper Tray	52 to 300 gsm			
Weight*4	Bypass Tray	52 to 300 gsm			
First Copy Output Time			/ Monochrome priority mode) EF / Colour priority mode)		
	A4 LEF / JIS B5 LEF	B/W: 81 ppm Colour: 81 ppm	B/W: 75 ppm Colour: 75 ppm	B/W: 65 ppm Colour: 65 ppm	
Continuous Copy	A4 / JIS B5	B/W: 60 ppm Colour: 60 ppm	B/W: 54 ppm Colour: 54 ppm	B/W: 47 ppm Colour: 47 ppm	
Speed*5	JIS B4	B/W: 46 ppm Colour: 46 ppm	B/W: 43 ppm Colour: 43 ppm	B/W: 39 ppm Colour: 39 ppm	
	А3	B/W: 42 ppm Colour: 42 ppm	B/W: 37 ppm Colour: 37 ppm	B/W: 34 ppm Colour: 34 ppm	
	Standard	520 sheets x 2-tray +	- 840 sheets + 1230 sheets + B	ypass Tray 150 sheets	
Paper Tray Capacity* <sup>6</sup>	Optional	Multi Sheet Inserter (250), Multi Sheet Inserter for Banner Print: 250 sheets High Capacity Feeder B1: 2000 sheets x 1-tray High Capacity Feeder B1-S: 2000 sheets x 1-tray High Capacity Feeder C3-D5: 2000 sheets x 2-tray			
	Max	7360 sheets [Standa	rd + High Capacity Feeder C3-I	OS + Multi Sheet Inserter]	
Output Tray Capacity*6 *7		500 sheets (A4 LEF)			
Power Supply		AC220-240 V +/- 10 %, 10 A, 50/60 Hz common			
Maximum Po Consumption		2.4 kW Sleep Mode: 0.5 W, Low Power Mode: 134 W, Ready Mode: 193 W			
Dimensions		W 700 x D 793 x H 1	154 mm		
Weight*8		242 kg			

- \*2: Embedded Plug-ins / Custom Services are enabled as factory default. You can change the settings if needed.

- \*6: 80 gsm paper.

  \*7: When the Catch Tray is installed.

  \*8: Excluding Toner Cartridge and Output Tray.

#### **Duplex Automatic Document Feeder**

Itam		Description		
Item		C8180	C7580	C6580
Original Size / Paper Weight		Max: A3, 11 x 17"; Min: A6*1 38 to 200 gsm (In Duplex: 50 to 200 gsm)		
Capacity*2		250 sheets		
Scan	Copy (A4 LEF, Simplex)	B/W: 81 ppm Colour: 81 ppm	B/W: 75 ppm Colour: 75 ppm	B/W: 65 ppm Colour: 65 ppm
Speed*3	Scan	B/W: 135 ppm, Colour: 135 ppm (1 pass, 2 sided scanning; B/W: 270 ppm, Colour: 270 ppm) [Standard Document (A4), 200 dpi, to Folder.]		ppm)

- \*1: The minimum custom size is 84 x 139.7 mm.
  \*2: 80 gsm paper.
  \*3: The scanning speed varies depending on the documents.

#### Fax Function (Optional)

	1 ,
Item	Description
Original Size	Max: A3, 11 x 17", Long document (Longest 600 mm)
Recording Paper Size	Max: A3, 11 x 17"; Min: A5
Transmission Time	2 seconds and more but fewer than 3 seconds*1
Transmission Mode	ITU-T G3
Applicable Lines	Telephone subscriber line, PBX, Fax communication (PSTN), Maximum 3 ports*2 (G3-3 ports)

<sup>\*1:</sup> When A4 size document with approximately 700 characters is transmitted in standard image-quality (8 x 3.85 lines/mm) and in high-speed mode (28.8 kbps or faster, JBIG). Only indicates the time for transmitting the image information and does not include the communication control time. The total communication time will vary depending on the contents of the document, the type of machine receiving the fax, and line condition.
\*2: No. of FAX lines is up to 3 ports. Port refers to number of channels for FAX.

#### **Print Function**

Item		Description
Туре		Built-in type
Continuous F	Print Speed*1	Same as the Basic Specifications / Copy Function
Printing	Standard	[PCL Driver] Standard: 2400 x 2400 dpi, High Quality: 2400 x 2400 dpi, High Resolution: 2400 x 2400 dpi
Resolution	Optional	[Adobe® PostScript® 3™ Driver] High Speed (Standard): 2400 x 2400 dpi, High Quality: 2400 x 2400 dpi, High Resolution: 2400 x 2400 dpi
Page	Standard	PCL5 / PCL6
Description Language	Optional	Adobe® PostScript® 3™
Supported Operating System*2	Standard	[PCL Driver] Windows 10 (32 bit / 64 bit), Windows 8.1 (32 bit / 64 bit), Windows Server 2019 (64 bit), Windows Server 2016 (64 bit), Windows Server 2012 (64 bit), Windows Server 2012 (64 bit)
		[Mac OS X Driver] macOS 11 / 10.15 / 10.14 / 10.13 / 10.12
	Optional	[Adobe® PostScript® 3 <sup>th</sup> Driver] Windows 10 (32 bit / 64 bit), Windows 8.1 (32 bit / 64 bit), Windows Server 2019 (64 bit), Windows Server 2016 (64 bit), Windows Server 2012 R2 (64 bit), Windows Server 2012 (64 bit) macOS 11 / 10.15 / 10.14 / 10.13 / 10.12
l-4f	Standard	Ethernet 1000BASE-T / 100BASE-TX / 10BASE-T, USB3.0, USB2.0
Interface	Optional	Wireless LAN (IEEE 802.11 a / b / g / n / ac)

<sup>\*1:</sup> The speed may be reduced due to the image quality adjustment. The printing speed may be reduced depending on the document.
\*2: Please refer to our official website for the latest supported OS.

#### Scan Function

Item		Description
Туре		Colour Scanner
Scan Resolu	ution	600 x 600 dpi, 400 x 400 dpi, 300 x 300 dpi, 200 x 200 dpi
Scan Speed	ł	Same as the Scan Speed for the Duplex Automatic Document Feeder
Interface	Standard	Ethernet 1000BASE-T / 100BASE-TX / 10BASE-T
interrace	Optional	Wireless LAN (IEEE 802.11 a / b / g / n / ac)

#### High Capacity Feeder B1 (Optional)

Item	Description	
Paper Size	LEF, Letter LEF, JIS B5 LEF, 7.25 x 10.5"LEF (184 x 267 mm)	
Paper Weight	to 220 gsm	
Feeding Capacity / Number of Tray*	2000 sheets x 1-tray	
Dimensions / Weight	W 389 x D 610 x H 377 mm, 29 kg	

#### High Capacity Feeder B1-S (Optional)

Description
Max: 13 x 19" (330 x 483 mm), 12.6 x 19.2" (320 x 488 mm), A3*1 Min: A6, Postcard (100 x 148 mm)*2
52 to 300 gsm
2000 sheets x 1-tray
AC100-120 V +/- 10 %, 2.5 A, AC220-240 V +/- 10 %, 1.5 A, 50/60 Hz common
360 W
W 988 x D 762 x H 992 mm, 160 kg*4

#### High Capacity Feeder C3-DS (Optional)

Item	Description
Paper Size	Max: 13 x 19" (330 x 483 mm), 12.6 x 19.2" (320 x 488 mm), A3*1 Min: A6, Postcard (100 x 148 mm)*2
Paper Weight	52 to 350 gsm
Feeding Capacity / Number of Tray* <sup>3</sup>	2000 sheets x 2-tray
Power Supply	AC100-120 V +/- 10 %, 6 A, AC220-240 V +/- 10 %, 4 A, 50/60 Hz common
Maximum Power Consumption	880 W
Dimensions / Weight	W 988 x D 762 x H 992 mm, 199 kg*4

Note: When this option is installed, standard Bypass Tray must be replaced by the optional Multi Sheet Inserter or Multi Sheet Inserter for Banner Print.

\*1: If you are using paper length 488 mm to 660 mm, optional Multi Sheet Inserter for Banner Print is required. It is recommended to install optional Position Adjuster.

\*2: When setting main scanning 100 to 182 mm paper, Post Card Kit is required.

\*3: 80 gsm paper.

\*4: Excluding Bypass Tray.

#### Catch Tray (Optional)

	· · · /		
Item	Description		
item	Offset Catch Tray	Long Catch Tray	
Paper Size	Max: 13 x 19" (330 x 483 mm), 12.6 x 19.2" (320 x 488 mm), A3, 330 x 660 mm* <sup>1</sup> Min: A6, Postcard (100 x 148 mm)	Max: 13 x 19" (330 x 483 mm), 12.6 x 19.2" (320 x 488 mm), A3, 330 x 1300 mm Min: A6, Postcard (100 x 148 mm)	
Paper Weight	52 to 350 gsm		
Paper Capacity*2	500 sheets	300 sheets (Paper length up to 488 mm) 100 sheets (Paper length above 488 to 729 mm) 10 sheets (Paper length above 729 to 1300 mm)	
Dimensions / Weight	W 423 x D 399 x H 331 mm, 6 kg	W 941 x D 397 x H 495 mm, 5 kg	

<sup>\*1:</sup> Paper capacity is guaranteed up to 488 mm. \*2: 80 gsm paper.

Note: When this option is installed, standard Bypass Tray must be replaced by the optional Multi Sheet Inserter for Banner Print.

\*1: If you are using paper length 488 mm to 660 mm, optional Multi Sheet Inserter for Banner Print is required. It is recommended to install optional Position Adjuster.

\*2: When setting main scanning 100 to 182 mm paper, Post Card Kit is required.

<sup>\*3: 80</sup> gsm paper. \*4: Excluding Bypass Tray.

#### Finisher-C4 / C5, Finisher-C4 / C5 with Booklet Maker (Optional)

Item		Description			
item		Finisher-C4 / C5	Finisher-C4 / C5 with Booklet Maker		
Output Tray		Sort (Offset available) / Stack (Offset available)			
Туре	Finishing Tray	Sort (Offset available) / Stack (Offset available)			
	Booklet Tray	-	Sort / Stack		
Paper	Output Tray	Max: 13 x 19" (330 x 483 mm), 12.6 x 19.2" (320 x 488 mm), A3, 330 x 1300 mm Min: A6, Postcard (100 x 148 mm)			
Size	Finishing Tray	Max: 13 x 19" (330 x 483 mm), 12.6 x 19.2" (320 x 488 mm), A3, 330 x 488 mm Min: A5 LEF, 203 x 182 mm			
Paper	Output Tray	52 to 350 gsm*1			
Weight	Finishing Tray	52 to 350 gsm*1			
	Output Tray	500 sheets (A4)			
Paper Capacity *2	Finishing Tray	[Without Stapling] A4: 3000 sheets, JIS B4 or larger: 1500 sheets, A5 LEF: 1000 sheets, Mixed Size Stacking*3: 300 sheets [With Stapling] A4: 200 sets or 3000 sheets, JIS B4 or larger: 100 sets or 1500 sheets, A5 LEF: 100 sets or 1000 sheets, Mixed Size Stacking*3: 70 sets or 200 sheets	[Without Stapling] A4: 1500 sheets, JIS B4 or larger: 1500 sheets, A5 LEF: 1000 sheets, Mixed Size Stacking*3: 300 sheets [With Stapling] A4: 200 sets or 1500 sheets, JIS B4 or larger: 100 ests or 1500 sheets, A5 LEF: 100 sets or 1000 sheets, Mixed Size Stacking*3: 70 sets or 200 sheets		
	Booklet Tray	-	20 sets*4		
	Capacity	Staple: 50 sheets (90 gsm or less)*5 , Staple-free Staple*6 *7: 10 sheets (80 gsm or less)			
	Paper Size*8	Max: A3, 11 x 17"; Min: A5 LEF			
Staple	Paper Weight	Staple: 52 to 350 gsm, Staple-free Staple*6 *7: 64 to 105 gsm			
	Position	Single stapling, Dual stapling			
Number of Holes		2-hole / 4-hole punch or 2-hole / 3-hole pu	nch (US Specifications)		
Punch*9	Paper Size*10	Max: A3, 11 x 17"; Min: A5 LEF			
	Paper Weight	52 to 220 gsm			
	Capacity*11	-	Saddle Staple: 20 sheets (90 gsm or less) Single Fold: 5 sheets (90 gsm or less)		
Booklet Finishing	Paper Size	-	Max: 13 x 18" (330 x 457 mm), A3 Min: JIS B5		
	Paper Weight	-	Saddle Staple: 64 to 300 gsm Single Fold: 64 to 300 gsm		
Dimensio	ns* <sup>12</sup>	W 771 x D 692 x H 1054 mm When Folder Unit CD3 is installed : W 1008 x D 692 x H 1054 mm,	W 776 x D 692 x H 1054 mm When Folder Unit CD3 is installed : W 1013 x D 692 x H 1054 mm		
Weight		Finisher-C4 (w/o Punch): 45 kg Finisher-C4 (w Punch): 48 kg Finisher-C5 (w Punch): 53 kg Folder Unit CD3: +52 kg	Finisher-C4 with Booklet Maker (w/o Punch): 58 kg Finisher-C4 with Booklet Maker (w Punch): 61 kg Finisher-C5 with Booklet Maker (w Punch): 65 kg Folder Unit CD3: +52 kg		

Note: Only stapled stapling is available with Finisher-C4 and Finisher-C4 with Booklet Maker. You cannot add staple-free stapling function.

Note: Both stapled stapling and staple-free stapling are available with Finisher-C5 and Finisher-C5 with Booklet Maker.

Note: Transport Unit is required.

- \*1: 52 to 55 gsm output paper may not be aligned properly depending on the paper type.
- \*2: 80 gsm paper.
- \*3: When larger size sheets are stacked on top of smaller size sheets.
  \*4: When the output paper size is the same.

- \*4: When the output paper size is the same.

  \*5: Up to 65 sheets can be stapled when the Finisher-C Staple Unit 65 Sheets is installed. However, depending on the paper type, incorrect stapling such as uneven edge alignment of sets may occur.

  \*6: Staple-free stapling is available with Finisher-C5 and Finisher-C5 with Booklet Maker.

  \*7: Staple-free stapling does not have binding force equal to stapled stapling. Bound part may be easily separated depending on the paper, temperature, humidity, and how the page is turned over.

  \*8: Available staple positions vary depending on the paper size.

  \*9: Punching function cannot be added.Select a finisher with the hole punching function.

  \*10: Available number of punch holes varies depending on the paper size.

  \*11: The maximum number of sheets varies depending on the paper weight. Booklet may not be tightly closed depending on the size or type of the paper.

  \*12: Inner connector within the body is excluded..

#### Folder Unit (Optional)

Item		Description	
		Folder Unit CD3	Folder Unit CD2
Z Fold Half	Paper Size	A3, 11 x 17", JIS B4	
Sheet	Paper Weight	64 to 90 gsm	60 to 90 gsm
	Paper Size	A4, Letter	
Tri-fold	Paper Weight	64 to 90 gsm	60 to 90 gsm
	Paper Capacity*1	30 sheets	
Power Suppl Maximum Po Consumptio	ower	AC100-127 V +/- 10 %, 1 A, AC200-240 V -	F/- 10 %, 0.6 A, 50/60 Hz common, 120 W
Dimensions ,	/ Weight	W 232 x D 588 x H 992 mm, 52 kg	W 235 x D 725 x H 992 mm, 55 kg

Note: Folder Unit CD3 is option for Finisher-C4 / C5 and Finisher-C4 / C5 with Booklet Maker. Folder Unit CD2 is option for Finisher D6 and Finisher D6 with Booklet Maker.

\*1: 82 gsm paper.

\*2: Power supply separate from the Main Unit is required.

#### Interface Module D1 (Optional)

interrace Module	of (Obtional)	
Item	Description	
Power Supply / Maximum Power Consumption	Supplied from the Finisher D6 or Finisher D6 with Booklet Maker	
Dimensions / Weight	W 165 x D 725 x H 992 mm, 25 kg	

 $Note: Interface\ Module\ D1\ or\ Interface\ Decurler\ Module\ D1\ is\ necessary\ for\ connecting\ Finisher\ D6\ or\ Finisher\ D6\ with\ Booklet\ Maker$ 

Note: When this option is installed, the only option for the connectable Finisher D6 or Finisher D6 with Booklet Maker is the Folder Unit CD2.

#### Interface Decurler Module D1 (Optional)

Item	Description
Power Supply / Maximum Power Consumption	AC100-240 V +/- 10 %, 2.5 A (100 V) / 1.0 A (240 V), 50/60 Hz common ,250 W
Dimensions / Weight	W 340 x D 725 x H 992 mm, 40 kg

Note: Interface Module D1 or Interface Decurler Module D1 is necessary for connecting Finisher D6 or Finisher D6 with Booklet Maker to the printer

#### Finisher D6 / Finisher D6 with Booklet Maker (Optional)

ltom		Description		
Item		Finisher D6	Finisher D6 with Booklet Maker	
	Output Tray	Sort / Stack		
Туре	Finishing Tray	Sort (Offset available) / Stack (Offset available)		
	Booklet Tray	-	Sort / Stack	
Paper	Output Tray	Max: 13 x 19" (330 x 483 mm), 12.6 x 19.2 Min: A6, 100 x 148 mm	2" (320 x 488 mm), A3, 330 x 1300 mm*1	
Size	Finishing Tray	Max: 13 x 19" (330 x 483 mm), 12.6 x 19.2" (320 x 488 mm), A3, 330 x 488 mm Min: A5, 148 x 148 mm		
Paper Weight	Output Tray	52 to 350 gsm		
	Finishing Tray	52 to 350 gsm		
	Output Tray	500 sheets (A4)		
Paper Capacity *2	Finishing Tray	[Without Stapling] A4: 3000 sheets JIS B4 or larger: 1500 sheets Mixed Size Stacking <sup>43</sup> : 350 sheets (With Stapling) A4: 200 sets or 3000 sheets JIS B4 or larger: 100 sets or 1500 sheets	[Without Stapling] A4: 2000 sheets JIS B4 or larger: 1500 sheets Mixed Size Stacking <sup>cs</sup> : 350 sheets (With Stapling] A4: 200 sets or 2000 sheets JIS B4 or larger: 100 sets or 1500 sheets	
	Booklet Tray	-	20 sets*4	
	Capacity	100 sheets (90 gsm or less)*5		
Staple	Paper Size*6	Max: A3, 11 x 17"; Min: A5		
	Paper Weight	52 to 350 gsm		
	Position	Single stapling, Dual stapling, 4 stapling		
Punch* <sup>7</sup>	Number of Holes	2-hole / 4-hole punch or 2-hole / 3-hole punch (US Specifications)		
	Paper Size*8	Max: A3, 11 x 17"; Min: JIS B5		
	Paper Weight	52 to 220 gsm		
	Capacity*9	-	Saddle Staple: 30 sheets (90 gsm or less) Single Fold: 5 sheets (220 gsm or less)	
Booklet Finishing	Paper Size	-	Max 13 x 19" (330 x 483 mm), 12.6 x 19.2" (320 x 488 mm), A3; Min: JIS B5	
	Paper Weight	-	60 to 350 gsm	
Power Supply		AC100-127 V +/- 10 %, 3 A, AC200-240 V +/- 10 %, 1.8 A, 50/60 Hz common		
Maximum Power Consumption		360 W		
Dimensions / Weight		W 855 x D 725 x H 1200 mm, 85 kg When Folder Unit CD2 is installed: W 1092 x D 725 x H 1200 mm, 142 kg	W 892 x D 725 x H 1200 mm, 105 kg When Folder Unit CD2 is installed: W 1129 x D 725 x H 1200 mm, 162 kg	

- Note: Interface Module D1 or Interface Decurler Module D1 is required to connect to the Main Unit.

  \*1: For paper longer than 330 x 488 mm, the capacity is not guaranteed. When the optional Banner Print Extension Kit is installed, 150 sheets of long paper up to 330 x 600 mm; 100 sheets of long paper up to 330 x 729 mm; 10 sheets of long paper up to 330 x 1300 mm can be stacked.

  \*2: 82 gsm paper.

  \*3: When larger size sheets are stacked on top of smaller size sheets.

  \*4: When 16 sheets/set.

  \*5: 65 sheets for sizes exceeding A4.

  \*6: Available staple positions vary depending on the paper size.

  \*7: Optional.

  8: Available number of purch boles units. If it is a size of the paper of purch boles units.

- \*8: Available number of punch holes varies depending on the paper size.
  \*9: The maximum number of sheets varies depending on the paper weight. Booklet may not be tightly closed depending on the size or
- type of the paper.

#### Inserter D1 (Optional)

Item	Description
Paper Size	Standard size: Max A3, 11 x 17", Min A5*1 Custom size: 182 x 148 mm to 330 x 488 mm
Paper Weight	52 to 350 gsm
Paper Capacity*2	250 sheets
Power Supply	Supplied from the Interface Decurler Module D1
Dimensions / Weight	W 700*3 x D 725 x H 1235 mm, 45 kg

- \*1: Available when custom size is entered.
  \*2: 82 gsm paper.
  \*3: The width of the paper transfer area when connected to the device is 165 mm.

If the storage media of the base unit fail, loss of received data, accumulated data, registered setting data, etc. may occur. In no event shall the Company be liable for any damages whatsoever arising from loss of data.

Functional spare parts will be available for at least 7 years after the product is no longer manufactured.

### **Enhanced basic functions**

#### Copy

- Output Color
- Paper Supply
- Reduce/Enlarge
- Slight Reduction
- Auto 2 Sided Output
- Pages per Side (2 Pages / 4 Pages / 8 Pages)
- Copy Output
- (uncollated/collated)
- Single Color / Dual Color Copy
- Copy (ID Card)
- Mixed Size Originals
- Original Size
- Image Enhancement
- Book Copying 2 Sided Book Copying
- Edge Erase
- Image Shift
- Mirror Image / Negative Image
- Image Rotation
- Booklet Creation
- Multiple-Up x Booklet Creation
- Book Copying
- Covers
- Poster
- Repeat Image
- Preset Repeat Image
- Annotations
- Watermark(optional)
- Delete Outside / Delete Inside
- Joint Job
- Sample Job
- Staple / Hole Punch / Folding (optional)

#### Print

- PCL
- PostScript (optional)
- Multi-Model Print Driver 2
- Microsoft Universal Print
- Secure Print
- Sample Set
- Delayed Print
- Print from Folder
- Form RegistrationMultiple-Up
- Booklet Creation
- Multiple-Up x Booklet Creation
- Poster
- Covers / SeparatorsLong Paper Printing
- Envelope printing
- Private Charge Print
- Charge Print
- Print from USB (optional)
- Staple / Punch / Folding (optional)
- Server-less On-Demand Print (optional)

#### Fax (Optional)

- G3 × maximum 3 ports (optional)
- Internet Fax
- SIP Fax (optional)
- Send Direct Fax
- Address Book (maximum 5000 entries)
- Broadcast Transmission / Group Transmission
  • Redial / Resend Unsent
- Documents
- Rotate 90 Degrees
- Preview
- 2 Sided Scanning
- Resolution
- Lighten / Darken
- Original Type
- Mixed Size Originals
- Transmission Header
- Priority Send / Delay Start
- Cover Page
- Remote Folder
- Transmission Report
- Activity Report
- Re-enter Recipient
- Prevents Unsolicited Faxes
- Prohibit Direct Fax
- Receive Paperless Fax
- Simple Image Log Support
- Paperless Fax Delivery (optional)

#### Scan(optional)

- Scan to Folder (TWAIN driver/Web browser)
- Transfer via SMB/FTP/SFTP
- Email
- Scan (URL)
- Scan to USB (optional)
- Simultaneous transmission such as Email / Transfer via SMB, etc.
- ScanAuto
- Preview
- Color Scanning
- 2 Sided Scanning
- Mixed Size Originals
- File Format: TIFF / JPEG / PDF\*1 / XDW(DocuWorks)\*2
- Microsoft Excel/Word format (optional)
- Single File for Each Page
- Searchable Text (optional)
- High Compression (High Speed)(optional)
- Job Flow Sheets
- Scan Delivery (optional) \*1: High Compression / Specific Color, Searchable Text / Security / Signature / Optimise For Quick Web View
- \*2: Searchable Text / Security / Signature

#### Others

- Local Authentication
- Remote Authentication (optional)
- Azure AD linked authentication (optional)
- IC Card Log In (optional)Serverless Authentication (optional)
- Secondary Ethernet (optional)
- Wi-Fi Support (optional)
- Data Encryption
- Data Overwrite (optional)
- Secure Watermark (optional)
- Image Log (optional)
- Message screen from an administrator
- Job History Export

Note: More options may need to be added depending on the model

#### fujifilm.com/fbph

## **FUJ!FILM**

#### FUJIFILM Business Innovation Philippines Corp.

25th Floor, SM Aura Tower, 26th St. Corner McKinley Parkway, Taguig City 1630 Philippines Tel. 632-8878-5200

The available model varies depending on the country/region. Please ask the sales representatives for details.

The product specifications, appearance and other details in this brochure are subject to change without notice for improvements.

Reproduction Prohibitions: Please note that reproduction of the following is prohibited by law: \*Domestic and foreign currencies, government-issued securities, and national bonds and local bond certificates. \*Unused postage stamps, post cards, etc. \*Certificate stamps stipulated by law. \*Reproducing works forming the subject matter of copyright (literary works, musical works, paintings, engravings, maps, cinematographic works, drawings, photographic works, etc.) is not permitted unless the reproduction is for the purpose of personal use, family use or other similar uses within a limited circle.

personal use, ramily use or other similar uses within a limited circle.

Trademarks \*FUJIFILM and FUJIFILM logo are registered trademarks or trademarks of FUJIFILM Corporation. \*Apeos, Cloud Service Hub, Cloud On-Demand Print, Working Folder is registered trademarks or trademarks of FUJIFILM Business Innovation Corp. \*Adobe, Adobe logo, PostScript and PostScript logo are either registered trademarks or trademarks of Adobe in the United States and/or other countries. \*Apple, Airprint and Mac are trademarks of Apple Inc. registered in the U.S. and other countries. \*All product names and company names mentioned in this brochure are trademarks or registered trademarks of their respective companies.



#### For Your Safety

Por Your Safety

Before using the product, read the Instruction Manual carefully for proper use. Use the product with the power source and voltage specified. Be sure to establish ground connection. Otherwise, electronic shock may result in the case of a failure or short circuit.